Monster Snare Drum Volume: The Ultimate Guide to Getting the Perfect Sound

The snare drum is one of the most important drums in a drum set. It provides the backbeat and helps to drive the groove. A snare drum with a big, powerful sound can really make a statement. But how do you get that monster snare drum volume? This guide will teach you everything you need to know, from the basics of snare drum acoustics to advanced techniques for maximizing volume.



Monster Snare Drum - Volume 2 by Travis Brant

★ ★ ★ ★ 5 out of 5

Language: English
File size : 3184 KB
Lending : Enabled



The Basics of Snare Drum Acoustics

The sound of a snare drum is determined by a number of factors, including the size of the drum, the type of head, the tension of the head, and the snare wires. The size of the drum affects the pitch of the sound, with larger drums producing lower pitches. The type of head affects the tone of the sound, with different materials producing different sounds. The tension of the head affects the volume and attack of the sound, with tighter heads producing a louder, more articulate sound. The snare wires add a distinctive "snare" sound to the drum.

How to Get Monster Snare Drum Volume

There are a number of things you can do to get monster snare drum volume. Here are a few tips:

- Use a larger snare drum. Larger snare drums produce lower pitches, which can help to give your snare drum a bigger sound. A 14x5.5" snare drum is a good size for getting a big sound.
- Use a thicker snare drum head. Thicker snare drum heads produce a louder, more powerful sound. A 2-ply or 3-ply snare drum head is a good choice for getting a monster sound.
- Tighten the snare drum head. Tighter snare drum heads produce a louder, more articulate sound. Be careful not to over-tighten the head, as this can damage the drum.
- Use a thicker snare wire. Thicker snare wires produce a louder, more aggressive snare sound. A 20-strand or 24-strand snare wire is a good choice for getting a monster sound.
- Position the snare wires correctly. The snare wires should be positioned in the center of the snare drum head. This will help to produce the best snare sound.
- Tune the snare drum to a higher pitch. A higher-pitched snare drum will produce a louder sound. Be careful not to over-tune the snare drum, as this can damage the drum.
- Use a microphone to amplify the snare drum. A microphone can be used to amplify the snare drum, making it louder and more powerful. A dynamic microphone is a good choice for miking a snare drum.

Advanced Techniques for Maximizing Snare Drum Volume

In addition to the basic tips above, there are a number of advanced techniques that you can use to maximize snare drum volume. Here are a few:


- Use a resonant head on the bottom of the snare drum. A resonant head is a thin, lightweight head that is placed on the bottom of the snare drum. This head helps to resonate the snare drum, producing a louder, more powerful sound.
- Use a port hole in the snare drum. A port hole is a hole that is cut into the side of the snare drum. This hole helps to release air from the drum, which can help to increase volume.
- Use a snare drum with a double snare bed. A double snare bed is a snare drum that has two sets of snare wires. This allows you to get twice as much snare sound, which can help to increase volume.
- Use a snare drum with a double bass drum pedal. A double bass drum pedal allows you to play two bass drums at the same time. This can help to create a massive, powerful sound.

By following the tips in this guide, you can get monster snare drum volume. Experiment with different techniques to find the sound that you're looking for. And don't be afraid to ask for help from a drum teacher or experienced drummer if you need it.

Additional Resources

- How to Tune a Snare Drum
- 5 Tips for Getting a Great Snare Drum Sound

How to Get Monster Snare Drum Volume - Tutorial




Monster Snare Drum - Volume 2 by Travis Brant

★ ★ ★ ★ 5 out of 5


Language: English
File size : 3184 KB
Lending : Enabled





Discover the Enchanting Allure of Collingwood, Ontario, Canada

Nestled amidst the breathtaking landscape of Ontario, Canada, the charming town of Collingwood beckons travelers with its pristine beaches, picturesque trails, vibrant arts...



Roberto Galli: Embracing the Fantasy of Yankee Doodle

In the realm of equestrian arts, Roberto Galli stands as a maestro of innovation and enchantment. His masterwork, Yankee Doodle Fantasy, has...